

ANNUAL REPORT

Independent Citizens' Bond Oversight Committee 2023 – 2024



INDEPENDENT CITIZENS' BOND OVERSIGHT COMMITTEE MEMBERS

Andrew Pletcher, Chair Business Organization Representative Term Expires: June 2024

Melissa Canon, Vice Chair Parent / PTA Representative *Term Expires: June 2025*

Dean Bower Community At-Large Representative *Term Expires: June 2024*

Tony Gitt Community At-Large Representative *Term Expires: June 2024*

Gail Ginell Senior Citizens' Organization Representative *Term Expires: June 2025* Yonah Barkhordari Taxpayers' Association Representative *Term Expires: June 2024*

Kinsie Flame Parent Representative Term Expires: June 2025

Neil Saji Student Representative *Term Expires: June 2024*

Ashley Strong Student Representative *Term Expires: June 2024*



SUMMARY OF COMMITTEE RESPONSIBILITIES

To provide oversight in the following ways:

- INFORM THE PUBLIC
 - District's Measure I projects and expenditures

REVIEW EXPENDITURES

• District reports are reviewed to ensure bond proceeds are spent as specified per ballot language

PREPARE AND PRESENT ANNUAL REPORT

• Summary of the Committee's proceedings and activities for the preceding year

REVIEW INDEPENDENT AUDIT

• Review the independent audit of the previous year's expenditures

COMMITTEE MEETING DATES 2023 - 2024



Wednesday, August 30, 2023

Wednesday, October 25, 2023

Wednesday, December 20, 2023

Wednesday, January 24, 2024

Wednesday, April 24, 2024

BALLOT LANGUAGE

BOND MEASURE "I"

"To upgrade/maintain Conejo Valley schools with funding that cannot be taken by the State, shall Conejo Valley Unified School District upgrade all science/career training labs, update/maintain classroom technology and network infrastructure, provide safe, well maintained classrooms, repair/replace electrical, plumbing/roofing, repair, construct, acquire/equip sites/facilities, and improve school safety/security by issuing \$197 million in bonds, at legal rates, with citizens' oversight, annual audits, no money for administrators, and without increasing current tax rates?"

Bonds Yes <u> Bonds</u> No <u> </u>

COMMITTEE HIGHLIGHTS

CERTIFICATION OF ANNUAL AUDIT PER BYLAWS

• The Committee hereby affirms that the District complies with the requirements of Article XIIIA, Section 1(b)(3) of the California Constitution.

AUDIT REVIEW

- Committee met with auditor to review the 2022-2023 expenditures.
- The auditor noted the District is in full compliance with the law.
- Auditor provided a list of the sample labor charges and expenditures made against bond funds. All transactions were identified in the audit.
- Committee will meet at the end of 2024 to review the bond audit report for 2023-2024.

CAMPUS VISITS

- Committee held their meetings at school sites to view firsthand the improvements and modernizations on campus
 - Colina Middle School, Campus Modernization
 - Thousand Oaks High School, Science Modernization
 - Redwood Middle School, Campus Modernization

ABOUT MEASURE I

BACKGROUND

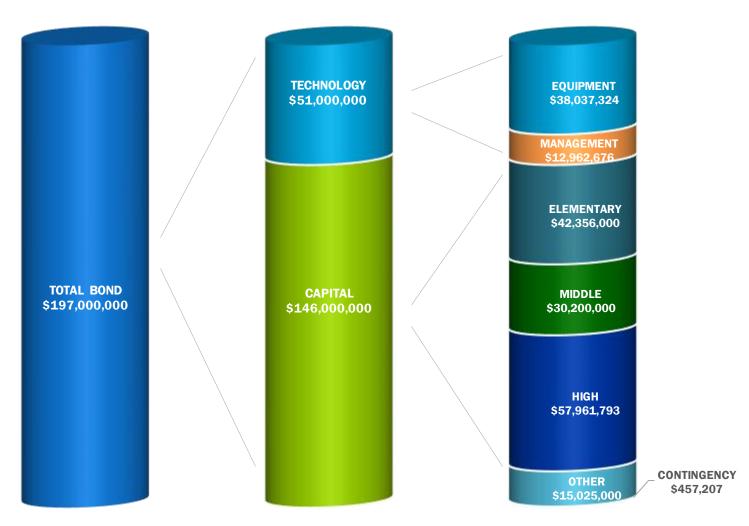
On November 4, 2014, the voters of the Conejo Valley overwhelmingly approved Measure I, a \$197 million general obligation bond to support school renovation and modernization projects in the Conejo Valley Unified School District. The District currently operates 31 sites with total buildings in excess of 2 million square feet.

OVERSIGHT COMMITTEE

California state law requires an independent citizens' bond oversight committee be established to monitor the expenditures in view of what was promised to the voters.

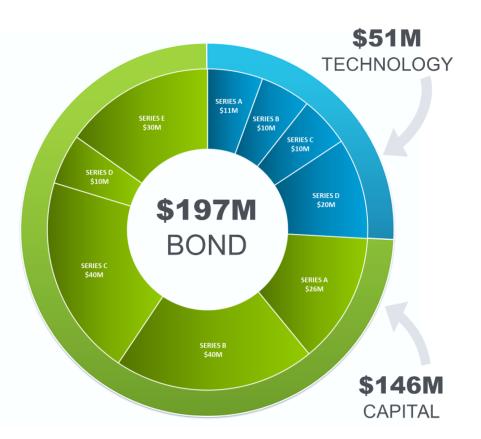


BOND BREAKDOWN



CAPITAL AND TECHNOLOGY OVERVIEW

BOND SCHEDULE

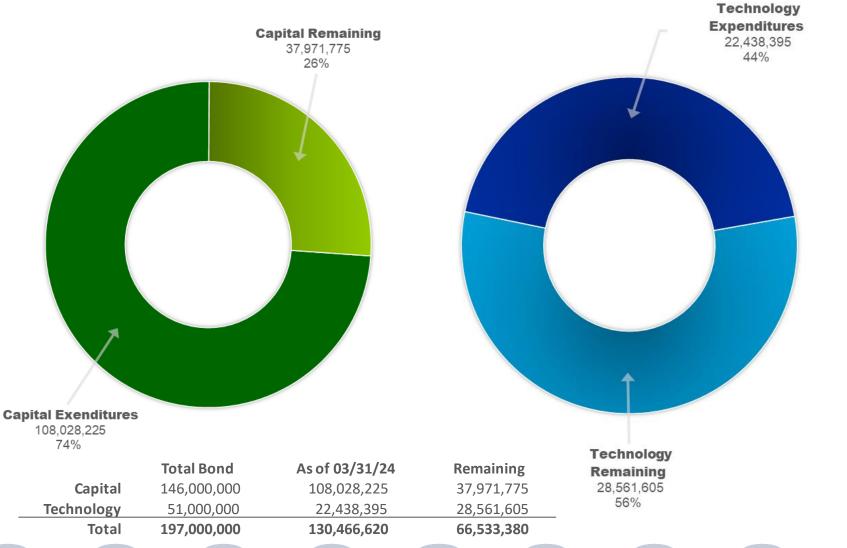


BOND ISSUANCE SCHEDULE

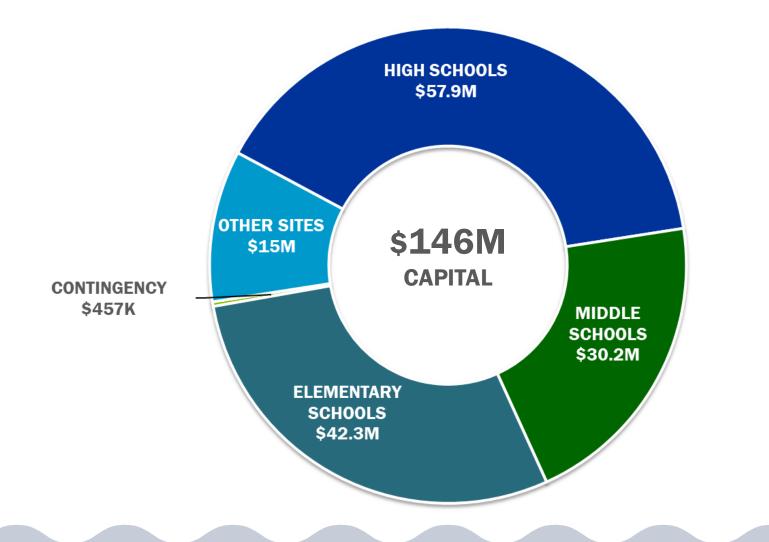
2015: Series A for \$37M 2018: Series B for \$50M 2021: Series C for \$50M 2022: Series D for \$30M 2024: Series E for \$30M

All bond series have been received.

BOND EXPENDITURES



CAPITAL ALLOCATION BREAKDOWN



CAPITAL ALLOCATION BREAKDOWN

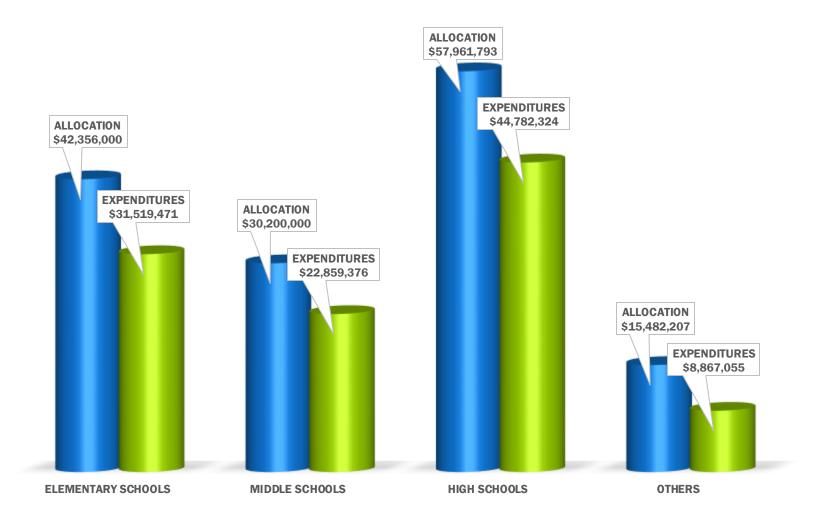
ELEMENTARY SCHOOLS

SCHOOL	ALLOCATION
ACACIA MAGNET	2,643,000
ASPEN ELEMENTARY	2,643,000
BANYAN ELEMENTARY	2,643,000
CONEJO ELEMENTARY	2,643,000
CYPRESS ELEMENTARY	2,643,000
EARTHS MAGNET	2,643,000
GLENWOOD ELEMENTARY	2,643,000
LADERA STARS ACADEMY	2,643,000
LANG RANCH ELEMENTARY	1,343,000
MADRONA ELEMENTARY	2,643,000
MAPLE ELEMENTARY	2,643,000
SYCAMORE CANYON	1,368,000
WALNUT ELEMENTARY	2,643,000
WEATHERSFIELD ELEMENTARY	2,643,000
WESTLAKE ELEMENTARY	2,643,000
WESTLAKE HILLS ELEMENTARY	2,643,000
WILDWOOD ELEMENTARY	2,643,000
TOTAL ALLOCATION	\$42,356,000
TOTAL EXPENDITURE	\$31,519,471
REMAINING ALLOCATION	\$10,836,529

MIDDLE SCHOOLS

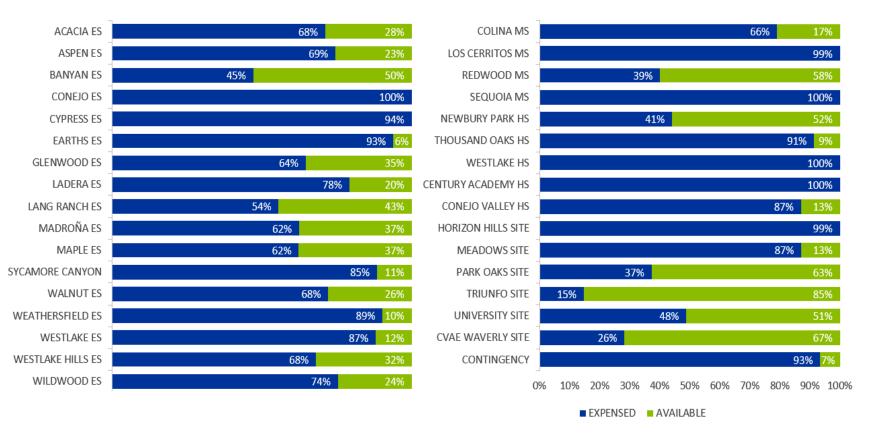
SCHOOL	ALLOCATION		
COLINA MIDDLE	7,550,000		
LOS CERRITOS MIDDLE	7,550,000		
REDWOOD MIDDLE	7,550,000		
SEQUOIA MIDDLE	7,550,000		
TOTAL	\$30,200,000		
TOTAL EXPENDITURE	\$22,859,376		
REMAINING ALLOCATION	\$7,340,624		
HIGH SCHOOLS			
SCHOOL	ALLOCATION		
NEWBURY PARK HIGH	19,300,000		
THOUSAND OAKS HIGH	19,300,000		
WESTLAKE HIGH	19,361,793		
TOTAL	\$57,961,793		
TOTAL EXPENDITURE	\$44,782,324		
REMAINING ALLOCATION	\$13,179,469		
OTHER SITES			
SCHOOL	ALLOCATION		
CENTURY ACADEMY	1,000,000		
CONEJO VALLEY HIGH	2,050,000		
HORIZON HILLS	2,675,000		
MEADOWS - MATES CHARTER	1,300,000		
PARK OAKS - BRIDGES CHARTER	1,300,000		
TRIUNFO - CARDEN CONEJO	2,500,000		
UNIVERSITY EARLY CHILDHOOD CENTER	1,600,000		
WAVERLY - CONEJO VALLEY ADULT ED	2,600,000		
CONTINGENCY	457,207		
TOTAL	\$15,482,207		
TOTAL EXPENDITURE	\$8,867,055		
REMAINING ALLOCATION	\$6,615,152		

CAPITAL EXPENDITURE SUMMARY



TOTAL \$108,028,225

CAPITAL EXPENDITURE SITE DETAILS



Capital projects anticipated completion by fiscal year 2025-2026.

CONTINGENCY ALLOCATION

Contingency portions were allocated to sites before end of bond for use as needed for upgrades and modernizations.

- Elementary Schools: \$43,000 each
- Middle Schools: \$50,000 each
- Sycamore Canyon: \$68,000
- Conejo Valley High:
- Newbury Park High:
- Thousand Oaks High:
- Westlake High:
- Horizon Hills/Century: \$75,000



CONTINGENCY	(93%	7%
	_ 0%	10%	20%	30%	40%	50%	60%	70%	80%	90%	100%

\$50,000

\$1,800,000

\$1,800,000

\$1,861,793

- Starting Contingency: \$7,000,000
- Allocated Contingency: \$6,542,793
- Remaining Contingency: \$457,207

CAPITAL CATEGORIES

ITNI: Instructional Technology and Network Infrastructure

- Improvements of technology and network infrastructure in the classrooms.
- Incorporate modern instruction technology to prepare students for 21st century careers.
- Technology endowment fund will support installations, maintenance and further upgrades.

SMCL: Science, Mathematics and Career Preparation Labs

- Adaptation of classrooms for hands-on science, mathematics and collaborative learning in conjunction with basic technology infrastructure.
- Upgrades of specialized instructional classrooms to support career technical education in growing fields such as engineering and biotech.

MMR: Modernization, Maintenance and Repairs

- Necessary improvements to provide safe and well-maintained campuses.
- Aging schools built in the 1960s and 1970s require significant modernization, maintenance and repairs to service future generations.
- Upgrades, repairs, and/or replacement of electrical, plumbing, roofing, HVAC, lighting, cabinetry, flooring, playgrounds, landscapes, and updated structures.

SS: Safety and Security

- Safety & security of children is the highest priority.
- Secure campuses are essential in creating successful learning environments.
- Upgrades, repairs, and/or replacement of fencing, main point of entries, security cameras, monitoring systems, alarms, and internal communication systems.

PM: Program Management

Salaries and benefits for staff that plan and manage bond projects

CAPITAL EXPENDITURES DISTRICT WIDE

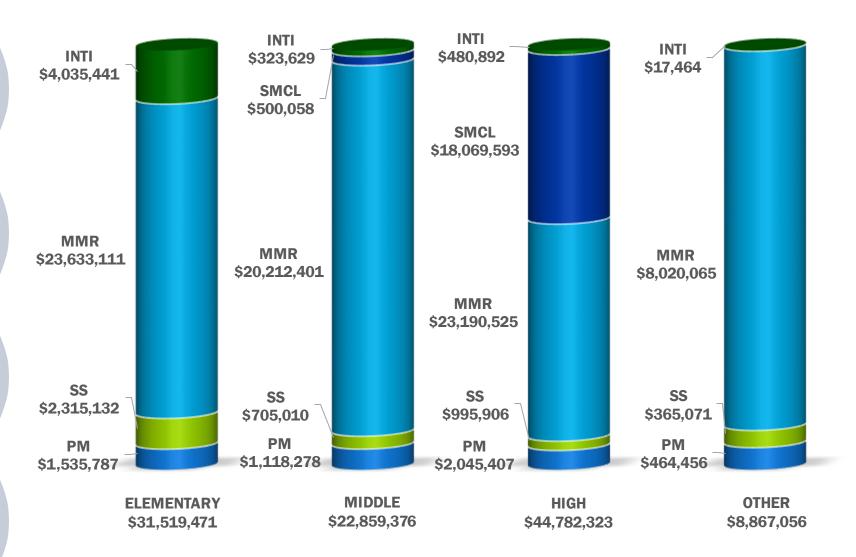
Instructional Technology and Network Infrastructure

	Science, Mathematics and Career Preparation Labs
	Modernization, Maintenance and Repairs
	Safety & Security
	Program Management
	TOTAL
	ITNI
MEASURE I CAPITAL \$146,000,000	SMCL
	MMR
	SS
	PM

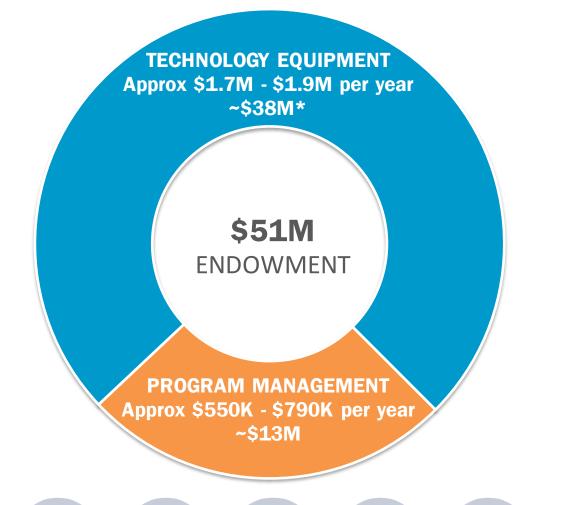
\$4,857,426 \$18,569,651

\$75,056,102 \$4,381,119 \$5,163,928 \$108,028,226

CAPITAL EXPENDITURES 2023 - 2024



TECHNOLOGY ALLOCATION BREAKDOWN



* ~ \$100 PER STUDENT PER YEAR

TECHNOLOGY ALLOCATION BREAKDOWN

ELEMENTARY SCHOOLS			
SCHOOL	ALLOCATION		
ACACIA MAGNET	680,144		
ASPEN ELEMENTARY	766,625		
BANYAN ELEMENTARY	893,717		
CONEJO ELEMENTARY	735,778		
CYPRESS ELEMENTARY	701,925		
EARTHS MAGNET	1,077,445		
GLENWOOD ELEMENTARY	696,237		
LADERA STARS ACADEMY	599,765		
LANG RANCH ELEMENTARY	1,260,456		
MADRONA ELEMENTARY	887,485		
MAPLE ELEMENTARY	633,524		
SYCAMORE CANYON	2,403,063		
WALNUT ELEMENTARY	680,037		
WEATHERSFIELD ELEMENTARY	701,150		
WESTLAKE ELEMENTARY	1,079,586		
WESTLAKE HILLS ELEMENTARY	967,268		
WILDWOOD ELEMENTARY	814,569		
TOTAL	15,578,774		
TOTAL EXPENDITURE	\$6,416,224		
REMAINING ALLOCATION	\$9,162,550		

MIDDLE SCHOOLS

SCHOOL	ALLOCATION
COLINA MIDDLE	2,017,670
LOS CERRITOS MIDDLE	1,865,513
REDWOOD MIDDLE	1,769,826
SEQUOIA MIDDLE	2,233,036
TOTAL	\$7,886,045
TOTAL EXPENDITURE	\$3,097,207
REMAINING ALLOCATION	\$4,788,838

HIGH SCHOOLS

SCHOOL	ALLOCATION
NEWBURY PARK HIGH	4,918,058
THOUSAND OAKS HIGH	4,504,367
WESTLAKE HIGH	4,576,709
TOTAL	\$13,999,134
TOTAL EXPENDITURE	\$5,686,565
REMAINING ALLOCATION	\$8,312,569

OTHER SITES

SCHOOL	ALLOCATION
CENTURY ACADEMY	262,000
CONEJO VALLEY HIGH	250,000
SPECIAL EDUCATION	61,371
PROGRAM MANAGEMENT	12,962,676
TOTAL	\$13,536,047
TOTAL EXPENDITURE	\$7,238,399
REMAINING ALLOCATION	\$6,297,648

TECHNOLOGY CATEGORIES

CATEGORY A: COMPUTERS

Desktop PC's

CATEGORY B: TABLETS/LAPTOPS

iPads, Windows Laptops, Chromebooks

CATEGORY C: AUDIO/VISUAL Projectors, Interactive Panels, TVs, Document Cameras, Speakers

CATEGORY D: PRINTERS & ACCESSORIES Printers and Toner

CATEGORY E: SOFTWARE Software that is needed for purchased devices

CATEGORY F: INSTALLATION SERVICES Installation of AV Equipment

CATEGORY G: CHARGING STATIONS

Charging cabinets/carts for Chromebooks, iPads, Laptops

CATEGORY H: MISCELLANEOUS

Cables, Adapters and Connection Accessories

CATEGORY I: ELECTRICAL ENGINE ERING EQUIPMENT Makerspace Electronics

CATEGORY J: GEN/CIVIL ENGINEERING EQUIPMENT Makerspace Kits

CATEGORY K: ROBOTIC EQUIPMENT Robotic Electronics and Equipment

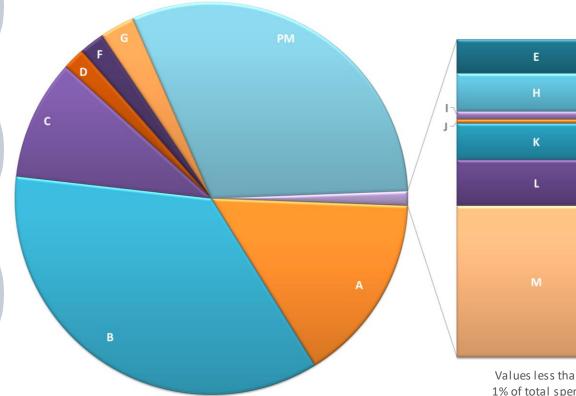
CATEGORY L: SCIENCE EQUIPMENT

Technology Science Equipment

CATEGORY M: ACCESSORIES

Keyboards, Mice, Display Mounts, Tablet Cases, Accessories

TECHNOLOGY EXPENDITURES DISTRICT WIDE



A: Computers	\$3,495,156
B: Tablets / Laptops	\$7,993,294
C: Audio Visual	\$2,222,555
D: Printers	\$410,527
E: Software	\$28,496
F: Installation Services	\$466,380
G: Charging Stations	\$638,333
H: Miscellaneous	\$31,838
I: Electrical Engineering	\$6,643
J: Gen/Civil Engineering	\$3,387
K: Robotics	\$30,425
L: Science Equipment	\$38,644
M: Accessories	\$126,479
PM: Program	\$6,946,240
Management	<i>Ş0,940,240</i>
TOTAL	\$22,438,395

Values less than 1% of total spend

TECHNOLOGY CATALOG



Conejo Valley Unified School District

Technology Catalog

2023-2024



Version 23.02 (Last Update: 11/21/2022)

TABLE OF CONTENTS

Technology Philosophy	
Technology Committee	4
Measure I	5
Device Order Timeline	
Desktop Computers	7
Laptop Computers	
iPads	
Charging Cabinets	10
Charging Solutions	
Accessories	
Televisions	
Interactive Panels	
Laser Projectors	
Lamp Projectors	19
Single Function Printers	
Multi-Function Printers	21
Instructional Technology	
Connection Accessories	24

TECHNOLOGY DEVICES



- Dell Thunderbolt 4 Docking Station (Recommended) + \$193 CDW-G ITEM # 7209881
- PC Speakers (Loaitech Z200) + \$25 CDW-G ITEM # 3190941
- Dell 24 P2422H 23.8" Monitor + \$209 CDW-G ITEM # 7209882

2023/2024 TECHNOLOGY CATALOG | PAGE 8

2023/2024 TECHNOLOGY CATALOG | PAGE 18

Suspended Ceiling Mounting Plate + \$75 CDW-G ITEM # 2284760

Universal Projector Mount + \$123 CDW-G ITEM # 3805766

Ultra Short Throw Wall Mount + \$113 CDW-G ITEM # 5801894

TECHNOLOGY DEVICES

INSTRUCTIONAL TECHNOLOGY

INSTRUCTIONAL TECHNOLOGY







Wonder Workshop Dash Wonder Kit

\$290

This Bundle includes all the hardware and software you need to bring block-coding to life for kids in grades K-5! This pack includes 1 Dash robot, 1 sketch kit. 1 launcher. 1 gripping building kit, and 2 block connectors.

Deluxe Wonder 8 Pack \$2,413

- 8 Dash Robots
- 8 Sketch Kits
- . 8 Launchers
- 8 Gripper Building Kits
- 16 Building Brick Connectors

Wonder Workshop Cue Robot

\$214

The Cue robot is designed for kids who have an interest in coding. Cue will help them transition from blockbased code to state-machine and text-based programming.

Micro:bit v2 Ś21

The BBC micro:bit is a pocket-sized computer that introduces you to how software and hardware work together. Micro:bit incorporates LED lights, sound, and sensors that allow students to interact with their programming environment. Model lessons and resources are available at no charge for teachers to use for grades 3 and up.

Micro:bit v2 12 Pack Bundle with Accessories

\$1.711

- 12 Complete Kits
- ٠ 12 LaserPING Rangefinder
- 12 PIR Motion Sensors .
- . 12 3V Digital Micro Servo
- 24 3-pin Extension Cable 36 3-pin Single Row
- Header





Evo Classroom Kit 12-Pack \$2,199

Ozobot

Applications and lessons available for grades K to 12. Ozobots make it easy to integrate STEAM and teach coding with all subjects, including ELA, Math, etc. There is a free digital curriculum and vendor-provided lesson library available with the purchase of the Ozobot robots.

- 12 Ozobot Evo Robots
- . 12 Color Code Marker Sets • Get Started Activities
- 1 Charging Cradle & Power
- Cable ٠ 1 Bot Label Sticker Pack
- 1 Ozobot Brand Sticker Pack

Evo Classroom Kit 18-Pack

\$3,207



2023/2024 TECHNOLOGY CATALOG | PAGE 23

PROGRAM MANAGEMENT

PLANNING & FACILITIES

- Planning meets with principals annually to review site project priorities
- Capital projects program management is handled by department staff
 - Develop project cost estimates, scope of work, and master schedule
 - Provide contract management, including bid & award per Public Contract Code
 - Oversee projects, conduct final inspections, and close projects
 - Conduct internal project audits
 - Liaison with the California Division of State Architect (DSA)
 - DSA is necessary when structures are being added or modified
 - In-house District program management fees average 4.8% of project budgets


TECHNOLOGY SERVICES

- All Technology Endowment equipment orders are managed by department staff
- Provide technology input to schools
- Initiate and receive the technology orders
- Obtain updated quotes from vendors for best product pricing annually
- Receive the orders, set up the devices, and deploy at school sites
- Provide continuous support

ASPEN OUTDOOR LEARNING AREA




ACACIA PRIMARY PLAYGROUND



GLENWOOD PRIMARY PLAYGROUND

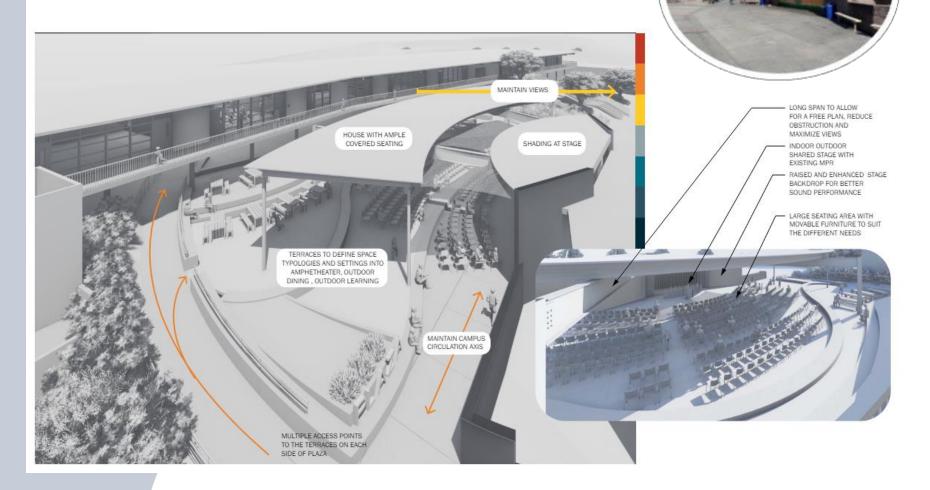


COLINA MIDDLE MODERNIZATION




REDWOOD MIDDLE MODERNIZATION

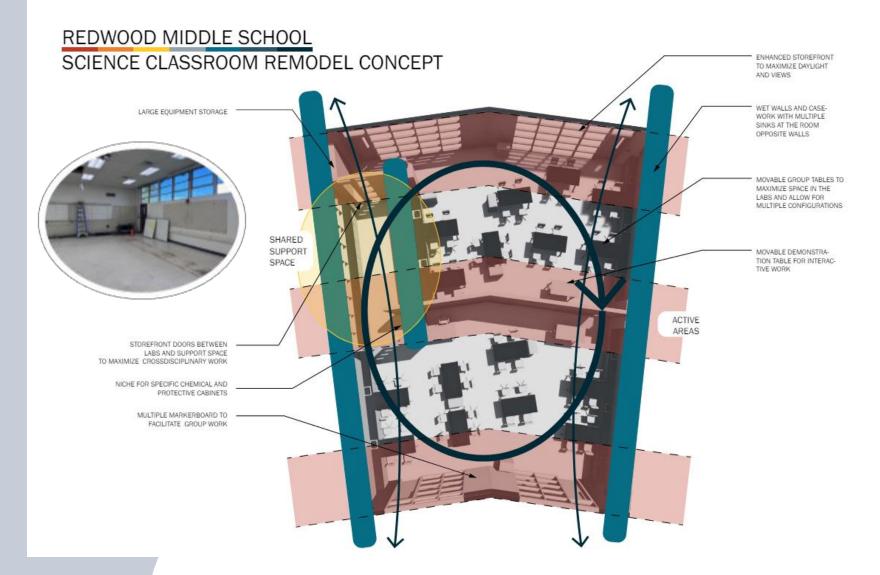
REDWOOD MIDDLE SCHOOL NEW PLAZA CONCEPT



REDWOOD MIDDLE MODERNIZATION



REDWOOD MIDDLE MODERNIZATION





About Master Planning Site Surveys Final Master Plans Measure I Project Expenditures Questions & Answers

Details of all Measure I Facilities Modernization and Construction Projects for all District-owned sites.

Measure I Expenditure Summary - By Site As of 03.31.23

As of 03.31.23 A Measure I Bond Breakdown Infographic 09.30.19

FIND US ONLINE!

https://www.conejousd.org/Domain/92



COMMENTS?